Stage 2 PROMPT sheet

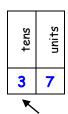
2/1 Know the 2, 3, 5, 10 times tables

0	Х	2	=	0
1	Х	2	=	2
2	Х	2	=	4
3	Х	2	=	6
4	Х	2	=	8
5	X	2	=	10
6	Х	2	=	12
7	X	2	=	14
8	X	2	=	16
9	X	2	=	18
10	Х	2	=	20
11	X	2	=	22
12	Х	2	=	24

<u>J,</u>	10	11111	<u> </u>	upies
0	Х	5	=	0
1	Х	5	=	5
2	Х	5	=	10
3	х	5	=	15
4	Х	5	=	20
5	х	5	=	25
6	Х	5	=	30
7	Х	5	=	35
8	Х	5	=	40
9	Х	5	=	45
10	Х	5	=	50
11	Х	5	=	55
12	Х	5	=	60

0	х	3	=	0
1	Х	3	=	3
2	Х	3	=	6
3	Х	3	=	9
4	Х	3	=	12
5	Х	3	=	15
6	Х	3	=	18
7	Х	3	=	21
8	Х	3	=	24
9	Х	3	=	27
10	Х	3	=	30
11	Х	3	=	33
12	Х	3	=	36

Count in 10s



Counting up in tens this digit changes: 37 47 57 67 77 87

2/2 Place value

tens	units
2	8

28 means 2 tens and 8 units (ones)
20 and 8

2/3 Estimate numbers

• Eyeball estimate

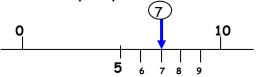


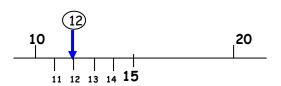
Use this to estimate larger amounts



• Estimate on a number line

Fill in the half way number first
Then split up the half with the arrow





2/4 Order numbers

Ten	Unit
3	7
3	2
7	6
6	2
A	

Begin at the tens and compare
76 is the biggest
62 is next biggest

Ten	Unit
3	7
3	2
7	6
6	2

Move to the units and compare

Order is: 76 62 37 32

2/4 (continued) Inequality symbols



We say: 9 is bigger than 5

We write: 9 > 5

We say 5 is smaller than 9

We write: 5

2/5 Numbers in figures and words

1	one
2	two
3	three
4	four
5	five
6	six
7	seven
8	eight
9	nine
10	ten

ı	
11	eleven
12	twelve
13	thirteen
14	fourteen
15	fifteen
16	sixteen
17	seventeen
18	eighteen
19	nineteen
I	

20	twenty
21	twenty one
22	twenty two
23	twenty three
24	twenty four
25	twenty five
26	twenty six
27	twenty seven
28	twenty eight
29	twenty nine

50	'''' ' ' '
40	forty
50	fifty
60	sixty
70	seventy
80	eighty
90	ninety
100	one hundred

thirty

30

2/6 Addition & subtraction problems Words for ADD

altogether

sum of

total

plus

Words for SUBTRACT

take away

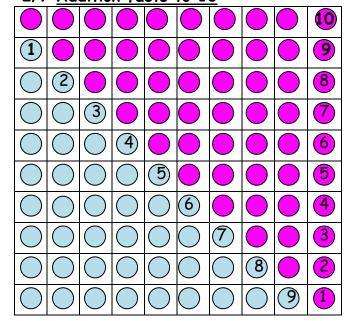
how many left?

difference

how many more?

how many less?

2/7 Addition facts to 10

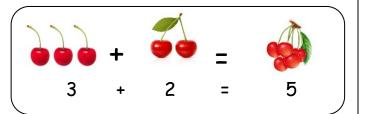


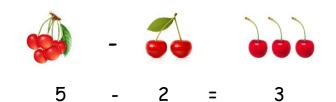
0 + 10	1 + 9	2 + 8	3 + 7	4 + 6
10 + 0	9 + 1	8 + 2	7 + 3	6 + 4
		5 + 5		


Addition facts to 20

10 + 10	11 + 9	12 + 8	13 + 7	14 + 6
15 + 5	16 + 4	17 + 3	18 + 2	19 + 1
		20 + 0		

Subtraction is the inverse of addition



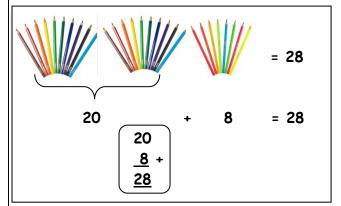


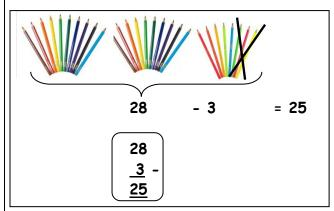


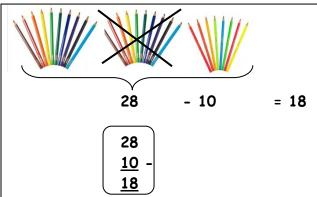


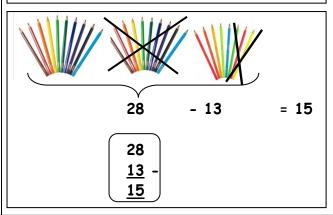
5 - 3 = 2

2/8 Add & subtract









2/9 Add & subtact

7 + 3 = 10 is the same as 3 + 7

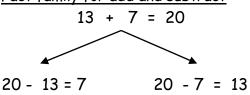


10 - 7 = 3 is NOT the same as 7-10



2/10 Add & subtact

Fact family for add and subtract



2/11 2, 5, 10 times tables

♦ See 2/1

Odds & even numbers

• Even numbers - can be paired up



Tip - the last digit always 0 2 4 6 8

• Odd numbers - cannot be paired up



Tip - the last digit always 1 3 5 7 9

2/12 Multiply & divide

Words for MULTIPLY

times product double triple

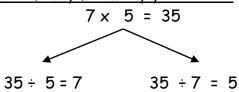
Words for DIVIDE

share split

Words for EQUALS

is gives

Fact family for multiply and divide



2/13 Multiply & divide

 $7 \times 5 = 35$ is the same as 5×7



 $35 \div 7 = 5$ is NOT the same as $7 \div 35$

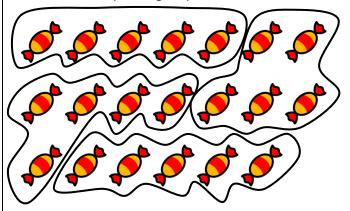


2/14 Multiply & divide

Example 1: Here are 20 sweets to share Each child gets 5 sweets

How many children are there?


Divide them up into groups of 5 sweets-like this



There must be 4 children

Example2: Here are 12 marbles to share
There are 4 children.
How many marbles does each get?

Divide them up into 4 groups - like this



Each child gets 3 marbles

Repeated addition (Multiplication)



Here are 3 footballers. How many legs do they have altogether?

Addition sentence	Multiplication sentence		
2 + 2 + 2 = 6	3 x 2 = 6		

Repeated addition is the same as multiplication

Addition sentence	Multiplication sentence
5 + 5 + 5 + 5 = 20	$4 \times 5 = 20$
10 + 10 + 10 = 30	3 × 10 = 30


Repeated subtraction (Division)

Repeated subtraction is the same as division

2/15 & 16 Fractions

To work out a half

Split into two equal parts

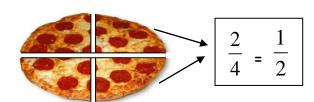





10sweets ÷ 2 = 5sweets OR $\frac{1}{2}$ of 10 = 10 ÷ 2 = 5

To work out a quarter

Split into four equal parts





8 strawberries
$$\div$$
 4 = 2 strawberries OR $\frac{1}{4}$ of 8 = 8 \div 4 = 2

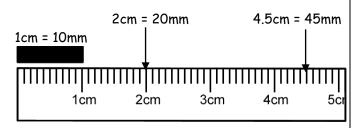
METRIC units of length are

Millimetre (mm)

Centimetre (cm)

Metre (m)

Kilometre (km)



 ◆ A big stride is about a metre



 Distance to Dublin is measured in kilometres



METRIC units of mass are:

Gram (g)

↓

Kilogram (kg)



- 1 kilogram(kg) = 1000 grams(g)
 - An apple weighs 150grams



Baby chimp weighs 3kg



2/17 Units of measure

2/17 Units of measure (continued)

METRIC units of capacity (liquids) are:

Millilitre (ml)

↓

Centilitre (cl)

Litre (I)

♦ A medicine spoon holds 5ml



A 5-litre bucket

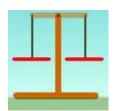


• Fuel for the car is measured in litres



2/18 Compare units of measure

Think of the units of mass then order:



a bar of chocolate your teacher a blown-up balloon a loaf of bread

A blown-up balloon < a bar of chocolate < a loaf of bread < your teacher

Think of the units of length used then order:



How high you could jump in the air How far you can kick a football How far you can run in ½ minute Length of a bug

Length of a bug < you could jump in the air < you can kick a football < you can run in half a minute

2/19 Money

To write amounts of money

£3 or £3.00 50p or £0.50

£3.50 or 350p <u>BUT never £3.50p or £3.5</u>

Value of coins



1p or £0.01 2p or £0.02

5p or £0.05

10p or £0.10

20p or £0.20 50p or £0.50

£1 or £1.00

£2 or £2.00

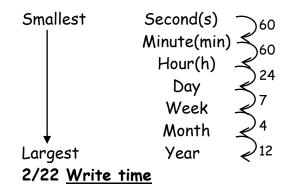
2/20 Bills and change


To add amounts of money

To find change from £1

Subtraction method £1 - 56p = £1 - 50p - 6p = 50p - 6p= 44p

2/21 Sequence of time



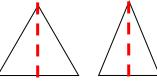


The time shown is:

5 past 6 OR 6:05

2/23 <u>2D shapes</u>

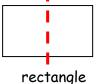
3 sides - Triangles



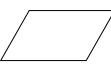
A vertical line of symmetry

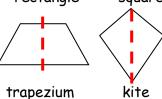
equilateral isosceles



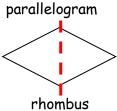








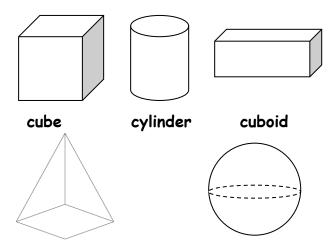


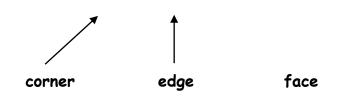


Pere


2/24 <u>3D shapes</u>

pyramid /

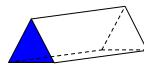




2/25 2D shapes on 3D shapes



6 faces - all rectangles



5 faces - 2 triangles - 3 rectangles



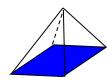
3 faces - 2 circles

- 1 curved surface



2 faces - 1 circle

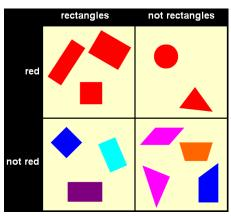
- 1 curved surface



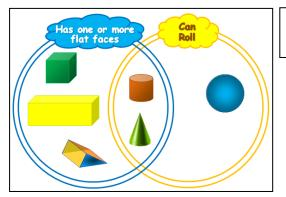
5 faces - 1 rectangle

- 4 triangles

2/26 To sort 2D shapes and 3D shapes



Carroll diagram




Venn diagram

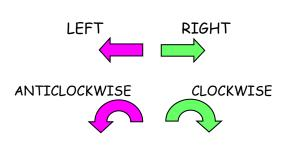
2/27

Sequence of shapes

Make these shapes into a pattern



2/28 <u>Describe position, direction &</u> movement





Clockwise (1 right angle) or $\frac{1}{4}$ turn




Anticlockwise(1 right angle) or $\frac{1}{4}$ turn



Half turn (2 right angles)

2/29 Tables and graphs



Tally chart showing animals in the zoo

Animal	Tally	Number of animals		
Penguin	Ш	4		
Lion	Ш	3		
Snake	J## I	6		
Giraffe	11	2		
Monkey	## II	7		

Block graph to show animals in the zoo

7			
6			
5			
4			
3			
2			
1			

2/30 Questions about tables and graphs

Example:

Questions about 'Animals in the zoo'

1. How many animals are there altogether?

4+3+6+2+7=22

2. How many more monkeys are there than lions?

7-3=4

3. What animal is there least of?

giraffe